Quantifying the per-capita single-use waste impact from food and beverage in GT campus

What is the daily impact of my disposables?

The idea: put an emission value to

The Life of a Plastic Fork

Fossil fuels and other materials are harvested



The forks are shipped to consumers, generating more greenhouse emissions



The fork is thrown away and either incinerated at a plastic recycling center or dumped in a landfill

Creating and forming plastic forks from crude oil generates large amounts of greenhouse gases

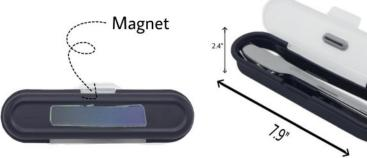


The fork is purchased and used once to eat some cake at a party



scale it to match the daily consumption specific to a GT student

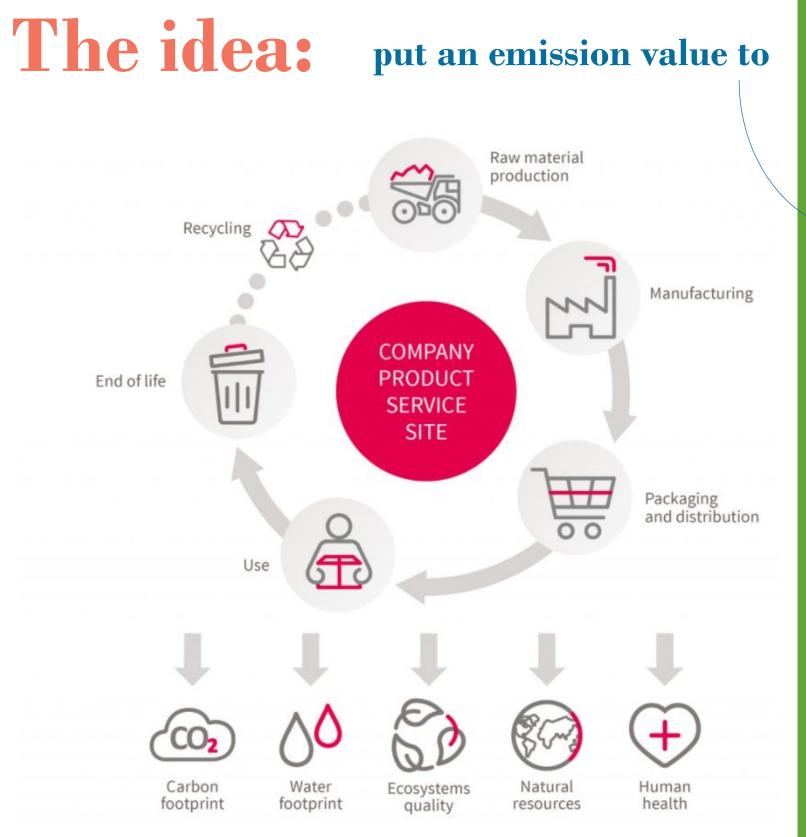




Magnetic Tape Roll - 3/4" x 100'

Dimensions	L: 7.9" W: 1" H 2.4"	
Material	Polypropylene	$\left(0\right)$
Care	Top Rack Dishwasher Safe	





Graphics: Quantis International

scale it to
match the daily
consumption
specific to a GT
student

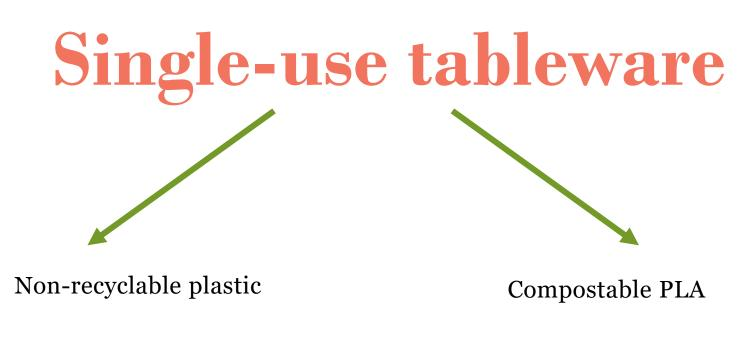
Climate Change kilograms of carbon dioxide equivalents

Human health potential disappeared fraction of species per square meter per year.

Ecosystem Quality mega joules of primary energy

Resources meters cubes of resource

Water Withdrawal meters of cubes of water



Metric Type	Schedule	Amount
Meal Plan count	January 2022	5487
Average daily transactions	October 2021	5351
Average daily transactions	September 2021	5922

Source: Tech Dining database

1:1 ratio

Plastic cutlery : manufacturing

Manufacturing 1 lb of <mark>material</mark>	Energy Used (kWh)	Water Used (gal.)	Solid Waste (lbs.)	CO2 Emissions (lbs.)
Polystyrene	11.28	20.54	0.113	2.51

Manufacturing (1-lbs of the <mark>Final</mark> <mark>Product</mark>)	Energy Used (kWh)	CO2 eq (lbs.)
GPPS injection molding (general purpose polystyrene - plastic)	11.93	7.33

Source: Plastics Europe paper: The Facts 2021 Quantis Intl Client-based LCA

Daily per-capita cutlery weight calculation:

1 utensil weighs ~1.8 g (Prolon Manufacturing LLC) **Total set** weighs 1.8*3= 5.4g **=0.012 lb**

Impact from manufacturing:

0.012*(11.28+11.93) KWh =**0.279 kWh** 0.012*(0.088+2.51)lbs. CO₂ =**2.598 lbs. CO2 eq**

Plastic cutlery

: Distribution

Use

+

Daily per-capita cutlery weight calculation:

1 utensil weighs ~1.8 g (Prolon Manufacturing LLC) **Total set** weighs 1.8*3= 5.4g **=0.012 lb.**



Plastic cutlery : end of life (landfill)

Landfill impact (1-lbs of the <mark>Final</mark> <mark>Product</mark>)	Energy Used (kWh)	CO2 eq (lbs.)
Prolon Cutlery	0.005	22

Quantis Intl Client-based LCA

Landfill transportation impacts:


- WM Atlanta transfer station GA 30336
- Dekalb County Landfill GA 30294

Daily per-capita cutlery weight calculation:

1 utensil weighs ~1.8 g (Prolon Manufacturing LLC) **Total set** weighs 1.8*3= 5.4g **=0.012 lb**

Impact from landfill:

0.012*(0.005) KWh =6E-5 kWh 0.012*22 lbs. CO_{2 eq} =0.264 lbs. CO_{2 eq}



Per-Person Impact

Process	Energy Used (kWh)	CO2 eq (lbs.)
Manufacturing	0.279	2.598
End-of Life	6E-5	0.264
Total	0.27906	2.862

Scope for Future Research

Calculation of Water Withdrawal Impact

Comparison with Reusable Options

Stainless steel Multi-use PLA-PBS

Recalculate with more GT-specific data

Which brands? Which sources? Recycling/composting statistics



Acknowledgment

Jordan Barron

Sustainability Specialist Auxiliary Services Operations, GT

Sarah Neville

Former Campus Sustainability Project Manager, GT

Emma Brodzik

Campus Sustainability Project Manager, GT

Ronald Johnson

Professor of the Practice ISYE & Faculty Leadership Fellow, GT

Michael Chang

Georgia Tech Energy Faculty, Senior Research Scientist Brook Byers Institute for Sustainable Systems

Shan Arora

Director Kendeda Building for Innovative Sustainable Design

